## **Explanation of Key Trends - Fine Particulate Matter** (PM<sub>10</sub>)

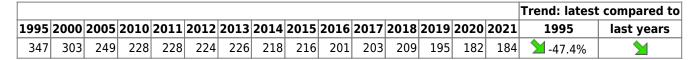
## Main drivers

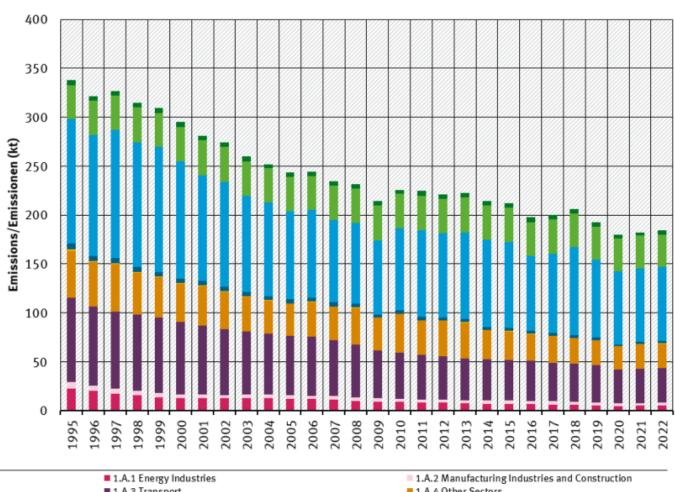
Between 1995 and 2021, total PM<sub>10</sub> emissions dropped by 47%.

The Main Drivers for PMsub>10</sub> emissions are Fuel Combustion (NFR 1.A) with 48% of total 1995 emissions and a 59% reduction between 1995 and 2021 and as a sum the Industrial Processes (NFR 2) (and especially Handling of Bulk Products NFR 2.L therein) with 40% of total 1995 emissions and a 44% reduction.

Within NFR 1.A, Transport (NFR 1.A.3) produces the biggest part of PM<sub>10</sub> emissions. Here, about three quarters of the 2021 Transport PM<sub>10</sub> emissions are produced by Road Transport (NFR 1.A.3.b), half of which is directly caused by fuel combustion (NFR 1.A.3.b.i - iv) and the other half by road abrasion and tyre and brake wear (NFR 1.A.3.b.vi - vii).

Table: PM<sub>10</sub> Emissions 1990-2021, in kilotonnes [kt]





1.A.3 Transport

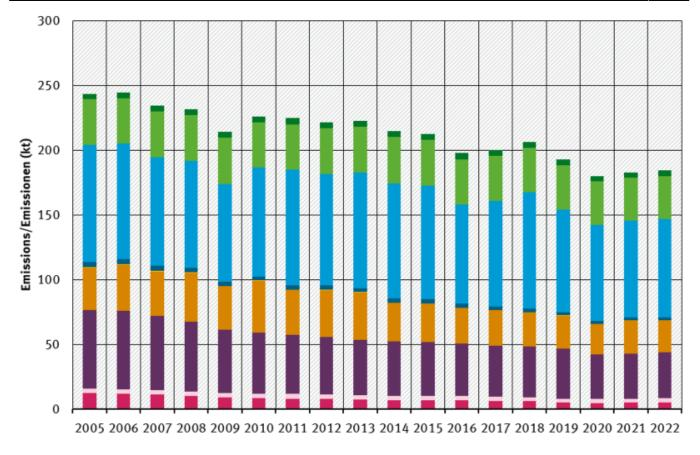
1.A.5 Other (military)

2. Industry 5. Waste

1.A.4 Other Sectors

1.B Fugitive Emissions from Fuels

3. Agriculture



- 1.A.1 Energy Industries
  1.A.3 Transport
- 1.A.5 Other (military)
- 1.A.5 Other (milit)
  2. Industry
- 5. Waste

- 1.A.2 Manufacturing Industries and Construction
- 1.A.4 Other Sectors
- 1.B Fugitive Emissions from Fuels
- 3. Agriculture